



MARINE DIESEL ENGINES

3YM20 Series

Configuration	4-stroke, vertical, water-cooled diesel engine		
Maximum output at crankshaft	* 15.3 kW@3600 rpm	[21 mhp@3600 rpm]	
Displacement	0.854 ltr	[52.1 cu in]	
Bore x stroke	70 mm x 74 mm	[2.8 in x 2.9 in]	
Cylinders	3		
Combustion system	Indirect injection		
Aspiration	Naturel aspiration		
Starting system	Electric starting 12V - 1.4 kW		
Alternator	12V - 125A		
Cooling system	Fresh water cooling with heat exchanger		
Lubrication system	Enclosed, forced lubricating system		
Direction of rotation [crankshaft]	Counterclockwise viewed from flywheel side		
Dry weight without gear	110 kg	[243 lbs]	
Environmental	EU: RCD	BSO II	EMC
	US: EPA Tier3		
Engine mounting	Rubber type flexible mounting		

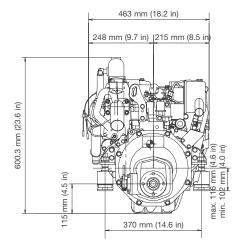
NOTE:

Fuel condition: Density at $15^{\circ}C = 0.84 \text{ g/cm}^3$; 1 kW = 1.3596 mhp = 1.3410 HP

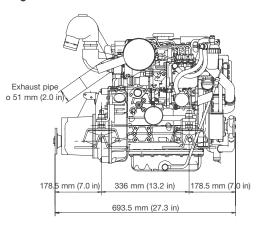
Technical data is according to ISO 8665:2006/3046-1

DIMENSIONS

Rear view



Right side view



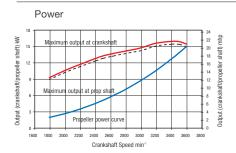
3YM20 with KM2P-1 marine gear

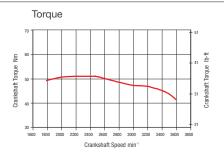
^{*} Fuel temperature 40°C at the inlet of the fuel injection pump [ISO 8665:2006]

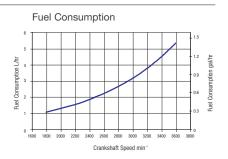




PERFORMANCE CURVES



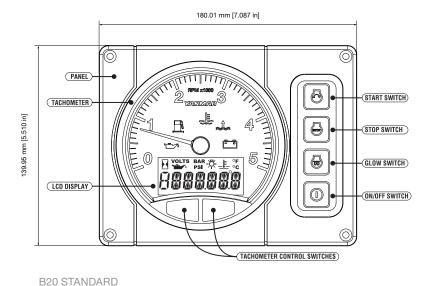




MARINE GEARS / DRIVE

Model	KM2P-1		Saildrive [SD25]	
Туре	Constant mesh gear with servo-cone clutch		Constant mesh gear with dog clutch	
Dry weight	10 kg [22 lbs]		30 kg [66 lbs]	
Reduction ratio [fwd/asn]	2.21/3.06 2.62/3.06	3.22/3.06	2.64/2.64	
Propeller speed [fwd/asn]	1629/1176 1374/1176	1118/1176	1364/1364	
Direction of rotation	Clockwise		Counter clockwise	
[propeller shaft - fwd]	viewed from flywheel side		viewed from flywheel side	
Dry weight engine and gear/drive	120 kg [265 lbs]		144 kg [317 lbs]	
Length engine and gear/drive	693 mm [27 in]		873 mm [34 in]	

INSTRUMENT PANELS



ACCESORIES

Standard engine package

- Set of flexible mounts
- Exhaust mixing elbow [L-type]
- V-belt safety cover
- Expansion tank for fresh water cooling system
- Alternator 12V 125A
- Electric stop solenoid
- Operation manual
- Sensor for instrument panel
- B20-panel

Optional accesories

- Extension wire harness [4m, 6m, 10m]
- High-riser mixing elbow [instead of L-elbow]
- Hot water kit with cocks
- Second station harness
- Propeller cone nut kit SD25